HOW TO GET A FREE .me DOMAIN FROM NAMECHEAP

By: Web Team University of Peradeniya

After you activate your GitHub Student Pack you will receive this email

GitHub Education

Hey @ Hanikha-Ratnayake

Welcome! Thank you for joining <u>GitHub Education</u>, we're so happy you're here! <u>GitHub Education helps students</u>, teachers, and schools access the tools and events they need to shape the next generation of software development.



The Pack has tools for (almost) everything you'd ever want to build. Ready to get started?

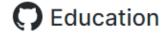
Click on Explore offers

If you are **renewing** your membership please be aware that some of our partner offers are single-use and non-renewable, and that you should contact the partner directly if you have any questions.

Explore offers

Now you will be redirected to the offers page

Back to GitHub.com GitHub Support Contact GitHub



Students

Teachers

Schools

Events

Get benefits

Home / Students / GitHub Student Developer Pack

GitHub Student Developer Pack

Learn to ship software like a pro. There's no substitute for hands-on experience. But for most students, real world tools can be cost-prohibitive. That's why we created the GitHub Student Developer Pack with some of our partners and friends: to give students free access to the best developer tools in one place so they can learn by doing.

Browse by category:

Scroll down and click on Namecheap



Domain names, web hosting, and websites. Unicorns and rainbows come standard with our customer support.

Details One free domain name and free Advanced Security (SSL, privacy protection, and more).

Get access by connecting your GitHub account on Name.com

Help available at Name.com support



Affordable registration, hosting, and domain management

Details 1 year SSL certificate.

Request your offer code to get ac

Details 1 year domain name gistration on the .me TLD.

Get access by connecting your GitHub account on Namecheap

Help available at Namecheap support

JETBRAINS

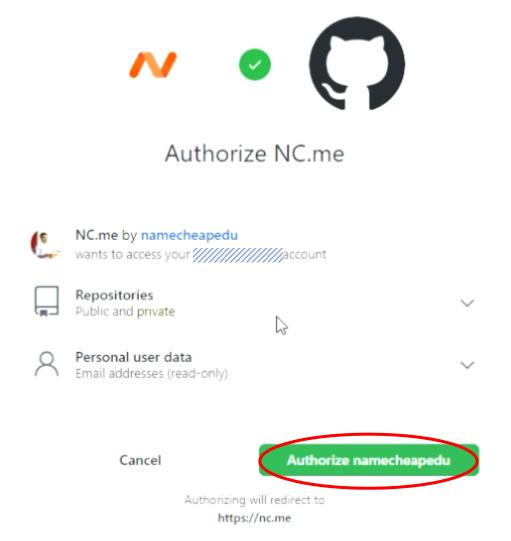
Professional desktop IDEs: IntelliJ IDEA, PyCharm, and more.

Details A free subscription for students, to be renewed annually.

Get access by connecting your GitHub account on JetBrains

Help available at JetBrains support

Authorize NC.me by clicking on Authorize namecheapedu



Now you will enter the NameCheap domain search page

We have successfully verified your student pack with GitHub. Please remember to use your primary GitHub email address when checking out.





Get Live Support

FAQ

Claim your free domain

Namecheap is giving university students a free bundle Enter a domain name that you wish to have and click find

hanikharatnayake

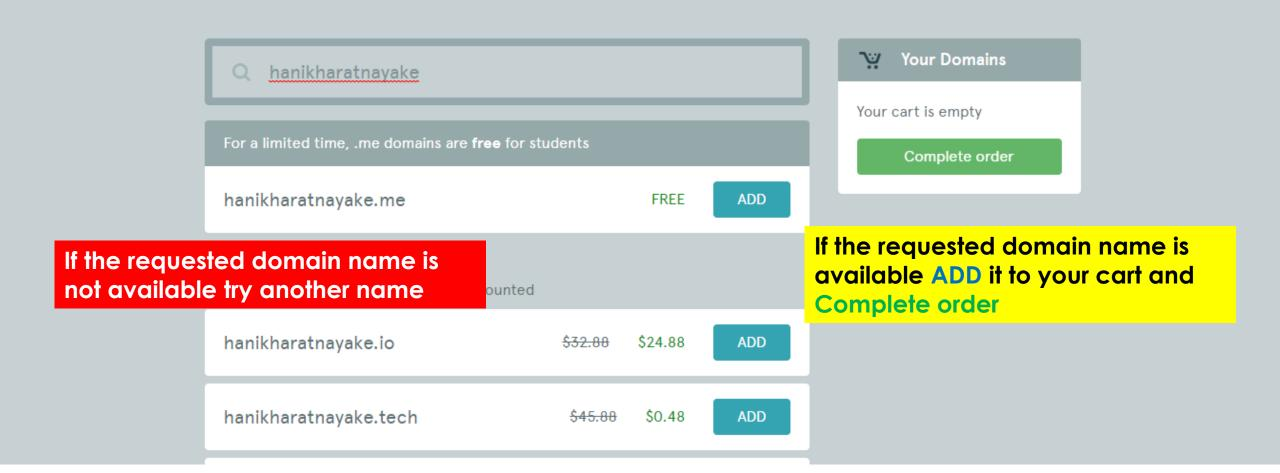


find

Check the availability of the requested domain name

DOMAIN RESULTS

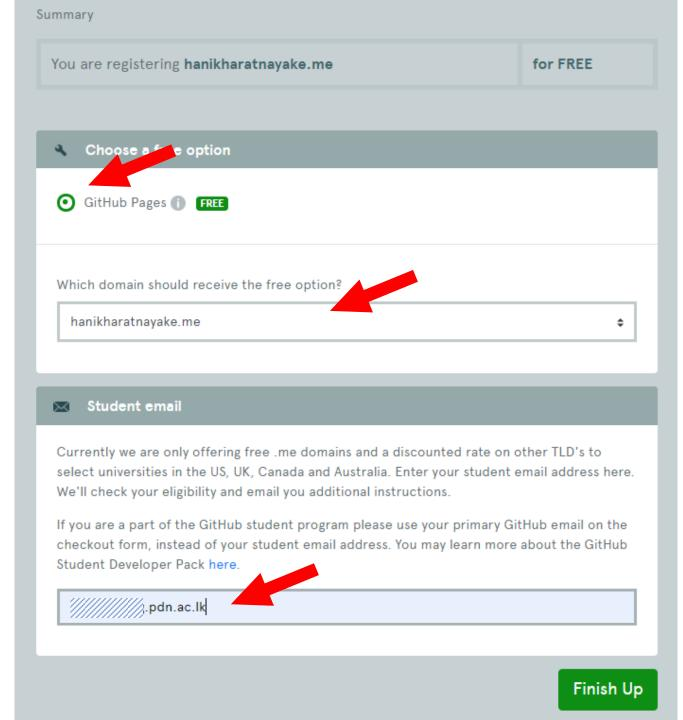




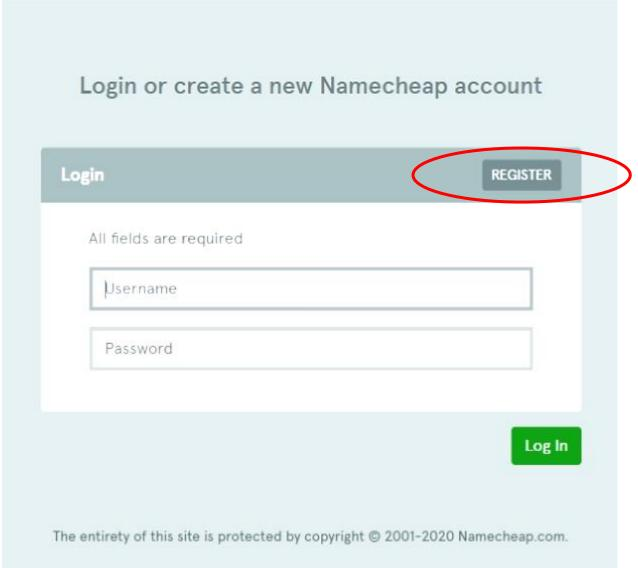
Select this option over there

Double check the spelling of your domain name

Enter your university email address and Finish Up the purchase(free)

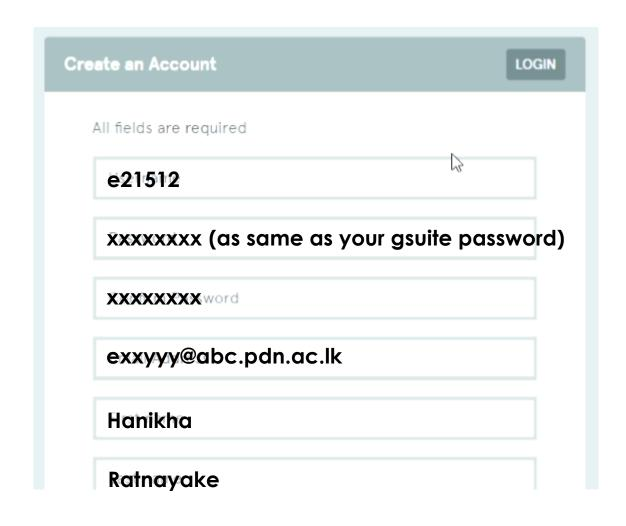


Now you will be asked to login to your nc.me account



So first register your account

Enter your details and Create your namecheap student account





Click on Confirm Order



Get Live Support

FAQ

Confirm Order



Confirm Order

Now you have successfully got your free .me domain name



Get Live Support

FAQ

THANKS FOR USING NAMECHEAP

Your domain(s) have been registered and your free service has been activated.

Please click the button below to activate your free hosting service. You will not have another opportunity to automatically configure and setup GitHub Pages.



Setup your GitHub account

Advanced Users: You have the option to customize your DNS records, if you wish to use a service other than GitHub. You can modify your records, once you've logged into Namecheap.com.

Yaay! So now you have your 1 year free .me domain

Don't forget to thank Hanikha for helping you to get your domain

Now checkout the document named "How to publish the website"